

State Insurance Provident Fund Department, Government of Rajasthan

Process Flow:

The following process flow defines sequential step by step process for RGHS registration module for pensioners (AIS -Retired and RGHS 7. Each step has been also detailed out with sample screens, business validations and integrations with other applications. Below is the sequential flow:

- **❖ Step 1**: Click on rghs.rajasthan.gov.in.
- ❖ Step 2: Home Page will appear
- ❖ Step 3: Click on Registration Tab
- ❖ Step 4: Redirected to SSO log in page (To Proceed Further Please Click on sso.rajasthan.gov.in)
- ❖ Step 5: Logging in Through SSO ID: Pensioner will log in through SSO.rajasthan.gov.in
- ❖ Step 6: Link for RGHS (Icon): Click on RGHS Icon.
- ❖ Step 7: Land on RGHS application showing categories of registration as:
 - Register as Serving Employee
 - Register as Pensioner
 - Register as Judicial Officer (Retired)
 - Register as Ex-Member of Rajasthan Legislative Assembly
 - Register as Family Pensioner

❖ Step 8: User will select Pensioner

Continued...

Process Flow: (Continued)

❖ Step 9: Registration on RGHS through Jan Aadhar:

- □Display of Jan Aadhar Family: User provides Jan Aadhar or enrollment number to display Jan Aadhar family associated to Jan Aadhar number.
 - o If Jan Aadhar number is "Not Available" RGHS portal redirects user to Jan Aadhar portal for creation of Jan Aadhar ID.
 - o If Jan Aadhar number is "Available" RGHS portal displays the Jan Aadhar Family along with the column for selection of pensioner.
- □ Identification/Selection of Pensioner: Limited to select only one government employee which will be having the right to define relationship.

□Details of Pensioner:

Name	Category	PPO Number	Date of Joining (DoJ)	Date of Retirement (DoR)

- □Verification (verification from (verification from of PPO Number, DoJ and DoR)
 - a) If verified "Yes" then it will lead to next of step of registration
 - b) If verified "No" then a message will appear PPO No. or DoJ or DoR are incorrect, unable to Register

□ Defining Relationship with respect to Government Employee:

- a) User will define his own family relationships to be covered under RGHS and can select the category.
- b) In case if spouse is Government Employee -category and Employee ID will be taken
- c) In case if spouse is Pensioner -category, PPO No., DoJ and DoR will be taken
- □Validations of relationships: Basis on the information provided by user, system will be able to identify dependents under family as per the following guidelines. Family definition is Annexed below
- **□** Declaration/Acceptance/Disclaimer:
- a) By registering, system will allow the member to register/validate.
- b) Without continuing the acceptance, system will not allow the member to register/validate.
- ☐ "Successfully Registered": Registration process will be completed by clicking on submit button".

Family Definition (As per guidelines)

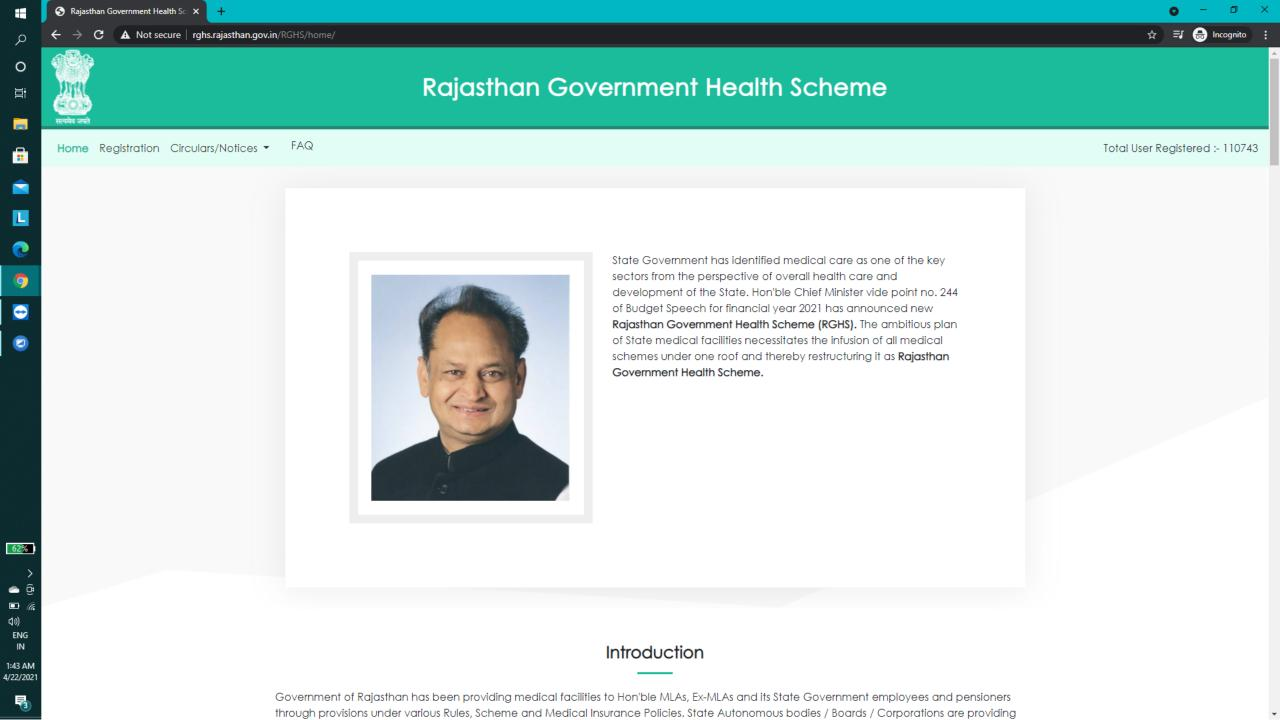
RGHS 5b Retired AIS Officers

"Family" means pensioner's wife/husband, if wholly dependent upon the pensioner. Wife/ Husband will be regarded as wholly dependent upon the pensioner 'if she/he normally resides with the pensioner. In case the pensioner has son(s) or unmarried daughter(s) suffering from any disorder or disability of mind or is physically, crippled or disabled so as to render him or her unable to earn a living, he or she will be regarded as a member of family for the purpose of medical facility available under the Scheme.

❖ RGHS 7 Pensioners and family pensioners under RCS (Pension) Rules, 1996

"Family" means pensioner's wife/husband, if wholly dependent upon the pensioner. Wife/ Husband will be regarded as wholly dependent upon the pensioner 'if she/he normally resides with the pensioner. In case the pensioner has son(s) or unmarried daughter(s) .suffering from any disorder or disability of mind or is physically, crippled or disabled so as to render him or her unable to earn a living, he or she will be regarded as a member of family for the purpose of medical facility available under the Scheme.

❖ Following Screen Shots are mentioned below for an ease:



G2G APPS

555

G2C/G2B APPS

145

IDENTITIES

2,11,51,532



Registration

Digital Identity (SSOID/ Username)

Password

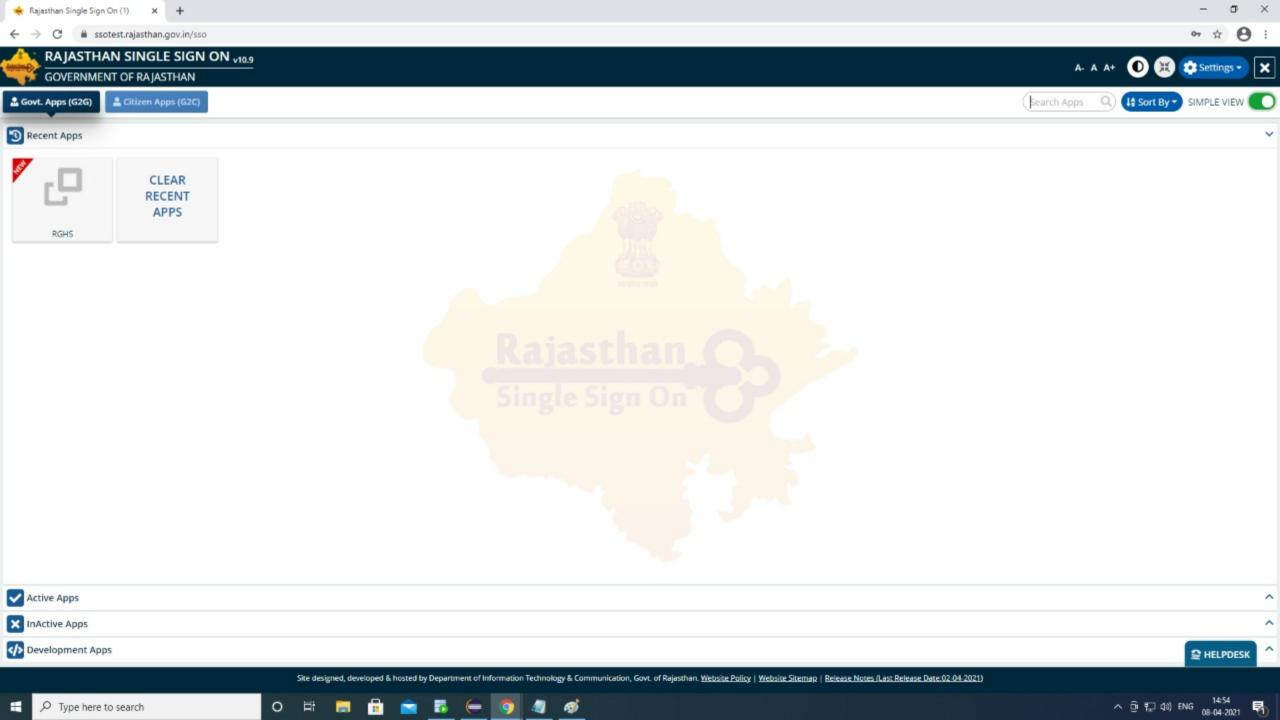
Password is required

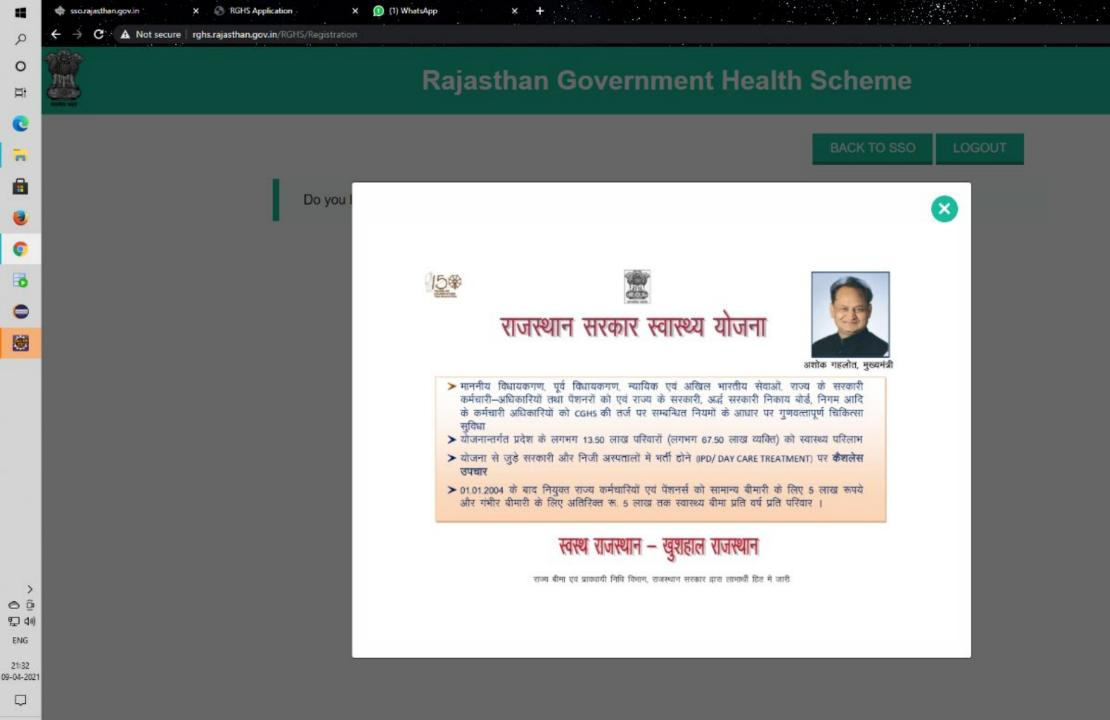
1 1 3 9 8 6

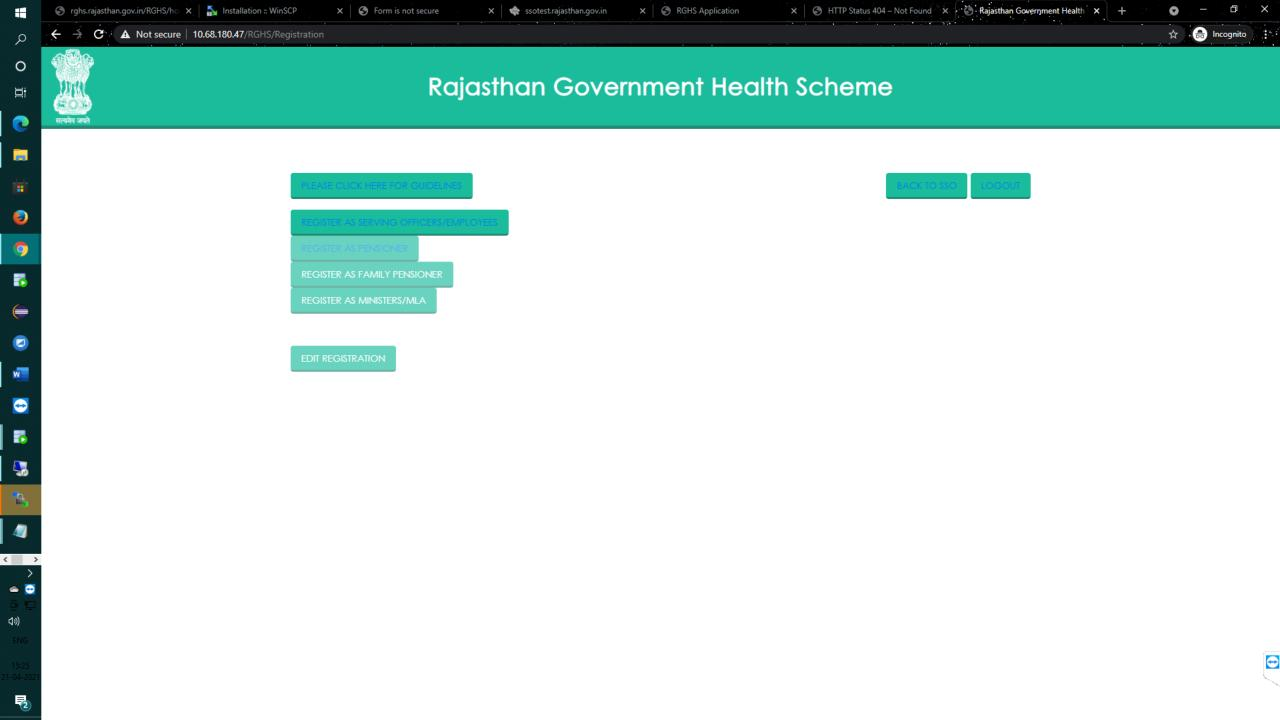
Enter Captcha •

Login

- Forgot my Digital Identity (SSOID). Click Here









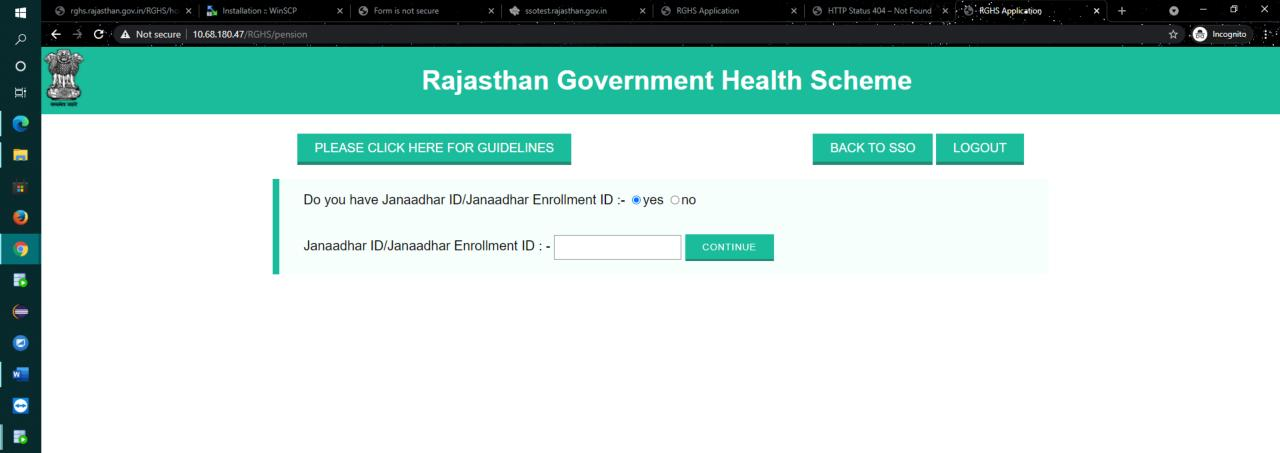
A Not secure | rghs.rajasthan.gov.in/RGHS/Registration#

Rajasthan Government Health Scheme

BACK TO SSO

LOGOUT

Do you have Janaadhar ID/Janaadhar Enrollment ID :- Oyes Ono







Rajasthan Government Health Scheme

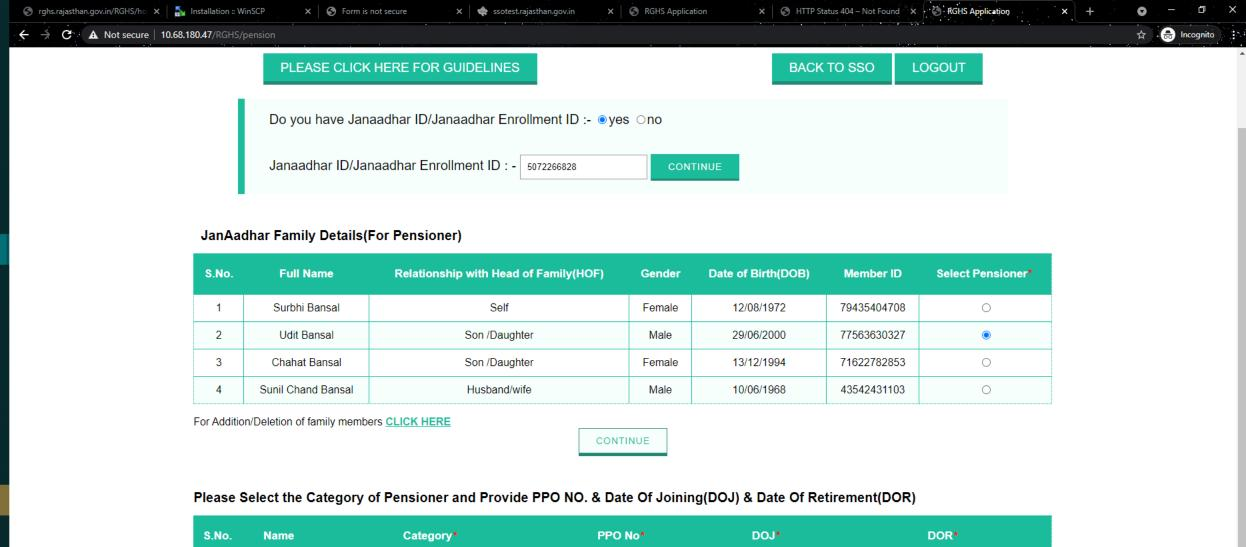
PLEASE CLICK HERE FOR GUIDELINES **BACK TO SSO** LOGOUT Do you have Janaadhar ID/Janaadhar Enrollment ID :- ●yes ○no Janaadhar ID/Janaadhar Enrollment ID : - 5072266828 CONTINUE

JanAadhar Family Details(For Pensioner)

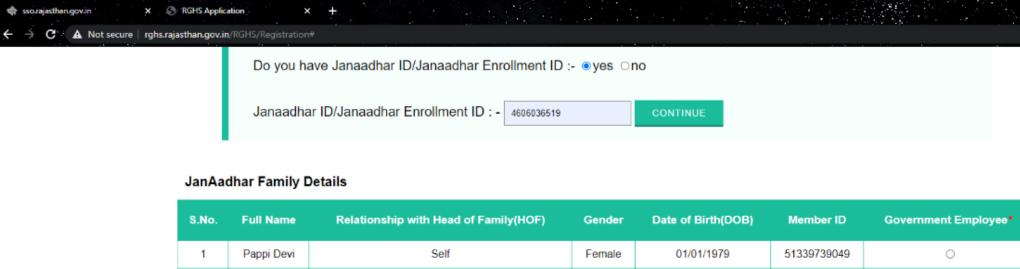
S.No.	Full Name	Relationship with Head of Family(HOF)	Gender	Date of Birth(DOB)	Member ID	Select Pensioner*
1	Surbhi Bansal	Self	Female	12/08/1972	79435404708	0
2	Udit Bansal	Son /Daughter	Male	29/06/2000	77563630327	0
3	Chahat Bansal	Son /Daughter	Female	13/12/1994	71622782853	0
4	Sunil Chand Bansal	Husband/wife	Male	10/06/1968	43542431103	0

For Addition/Deletion of family members CLICK HERE





S.No.	Name	Category*	PPO No*	DOJ*	DOR*
1	Udit Bansal	Select Category		dd-mm-yyyy 🗂	dd-mm-yyyy 🗖 VERIFY



S.No.	Full Name	Relationship with Head of Family(HOF)	Gender	Date of Birth(DOB)	Member ID	Government Employee
1	Pappi Devi	Self	Female	01/01/1979	51339739049	0
2	Vishal	Son /Daughter	Male	01/01/2002	82912399660	0
3	Gopal	Husband/wife	Male	01/01/1976	25758772219	•
4	Pooja	Son /Daughter	Female	01/01/1995	56265007029	0
5	Deepak	Son /Daughter	Male	01/01/1992	66993428018	0
6	Jyoti	Son /Daughter	Female	01/01/1998	46904934547	0

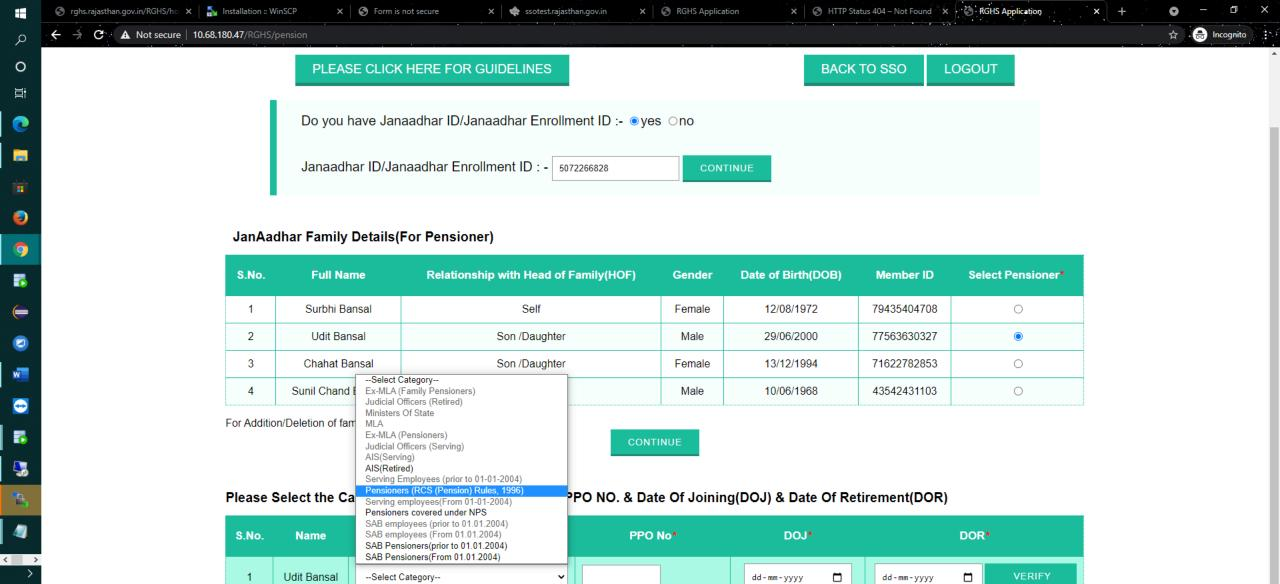
For Addition/Deletion of family members, please Visit Janaadhar Portal.

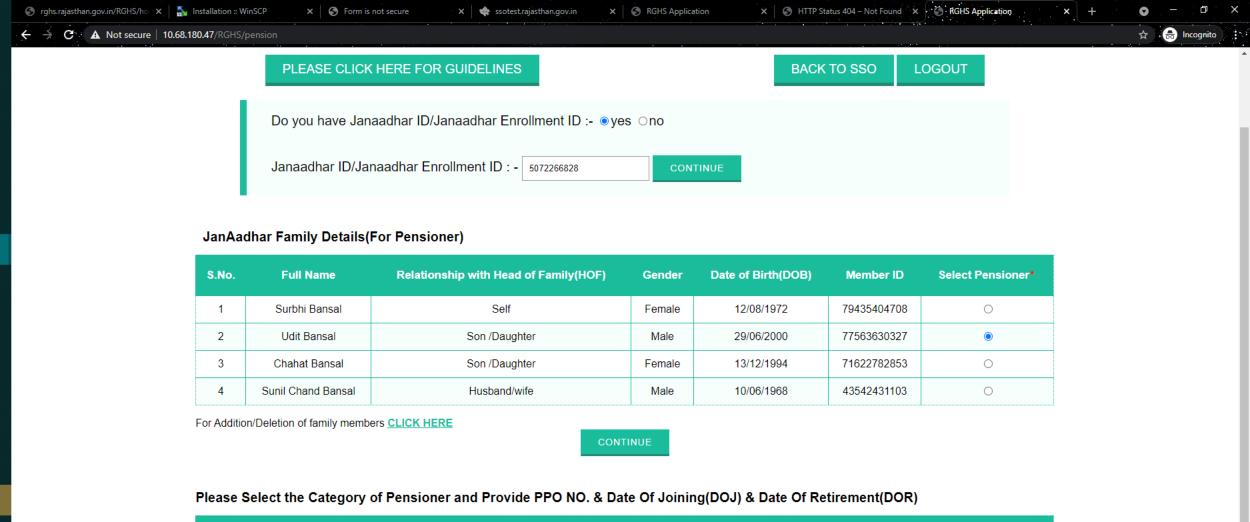
0

21:32 09-04-2021 CONTINUE

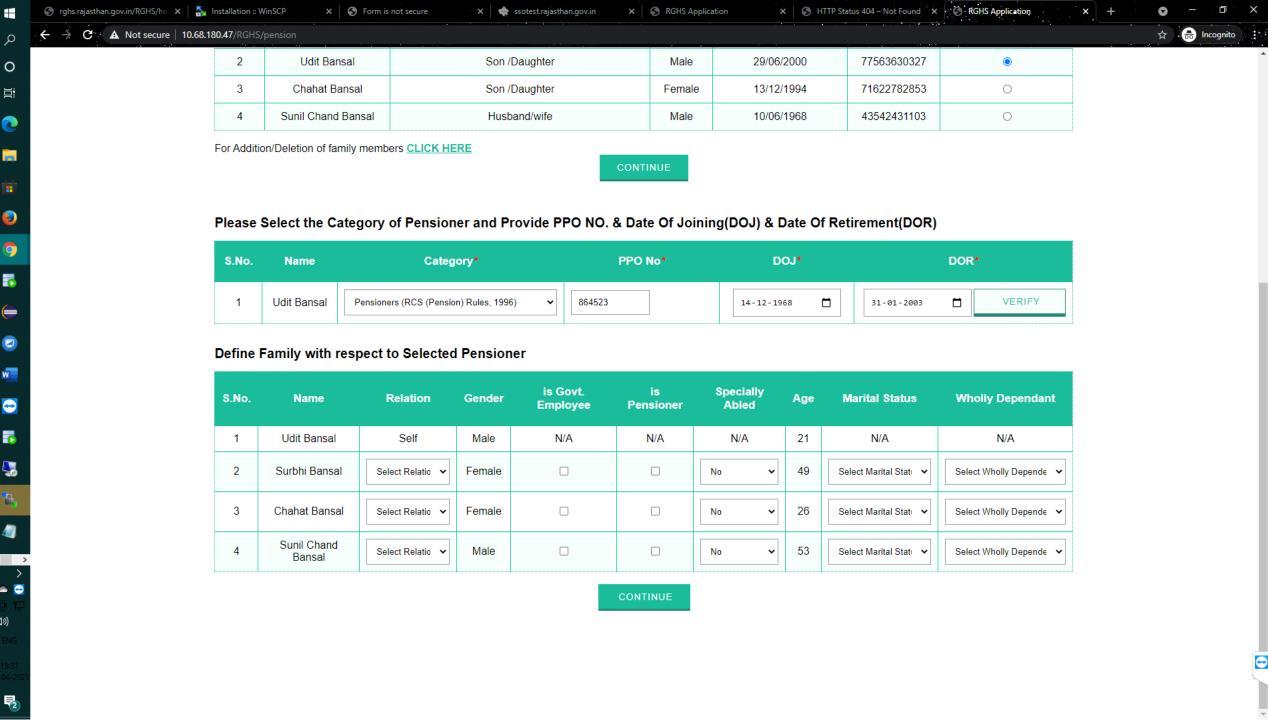
Please Select the Category of Employee and Provide Employee ID

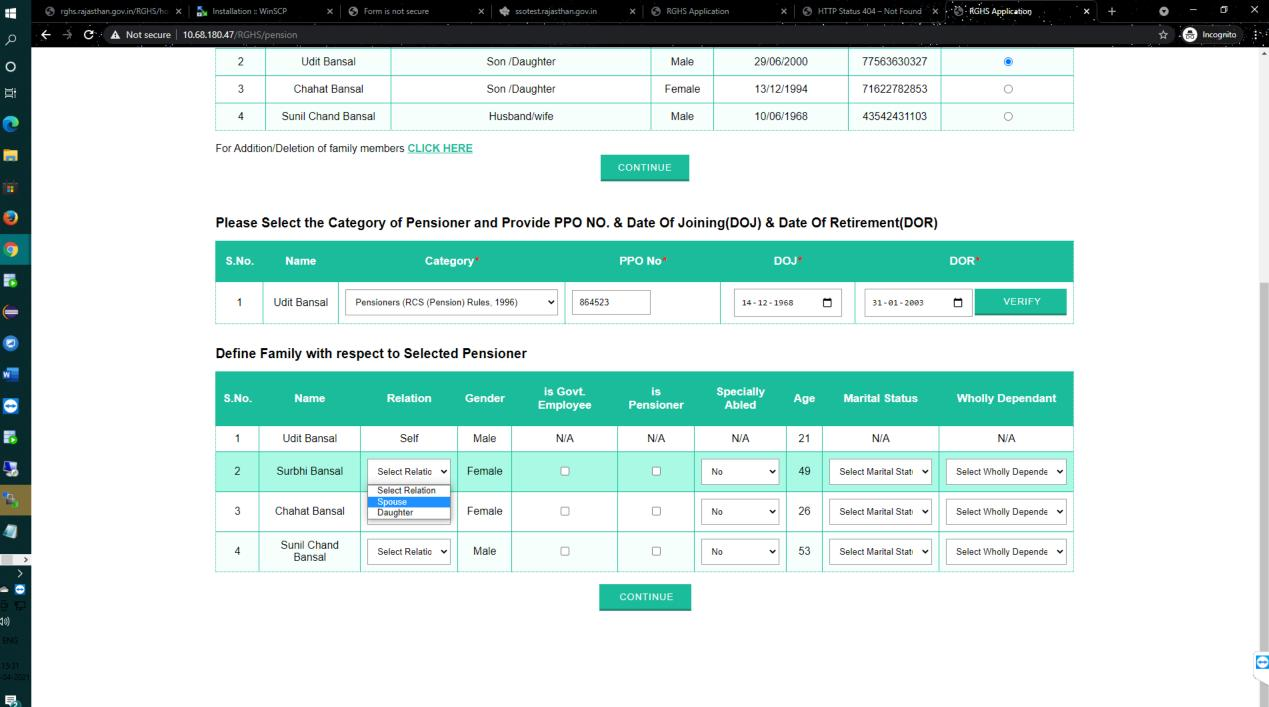
S.No.	Name	Category	Employee ID
1	Gopal	Judicial Officers (Serving and Retired)	VERIFY

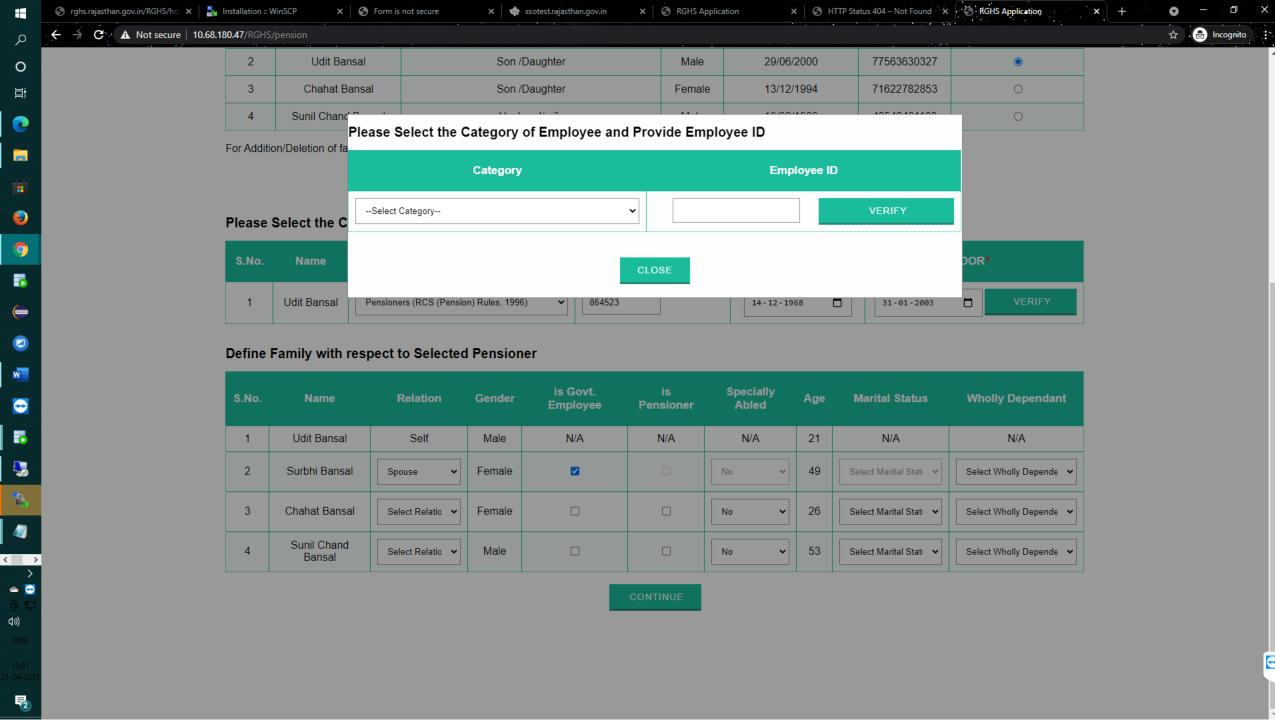


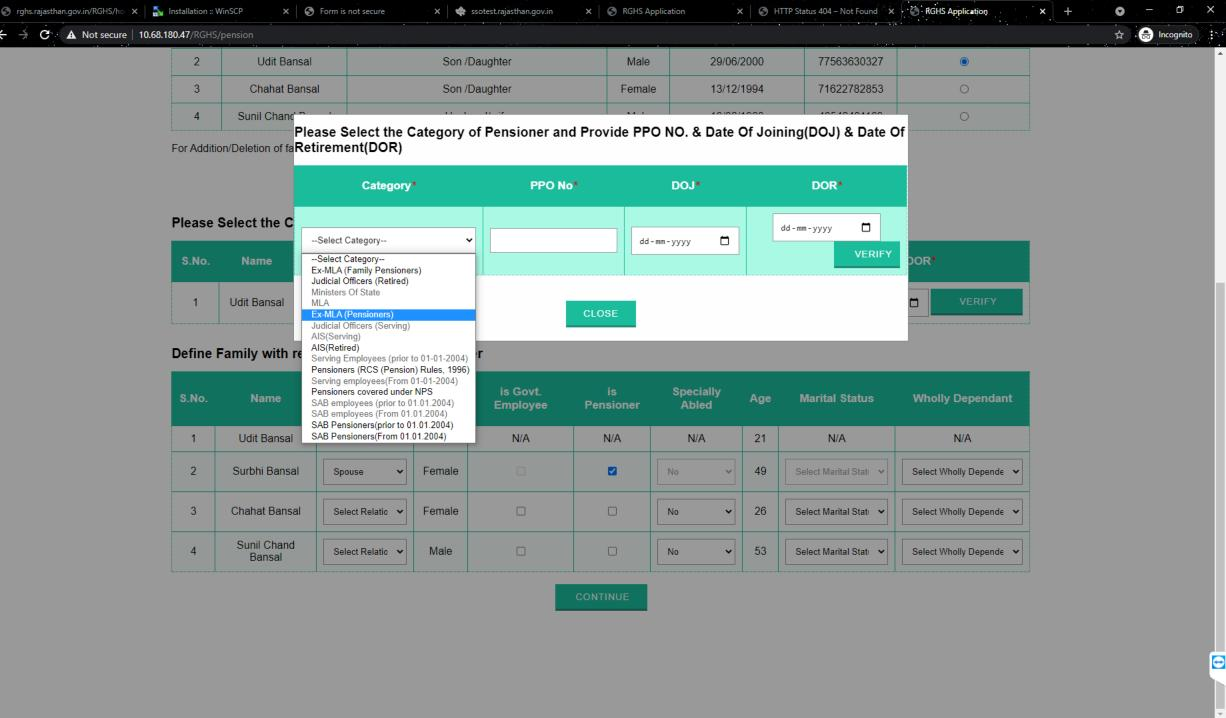


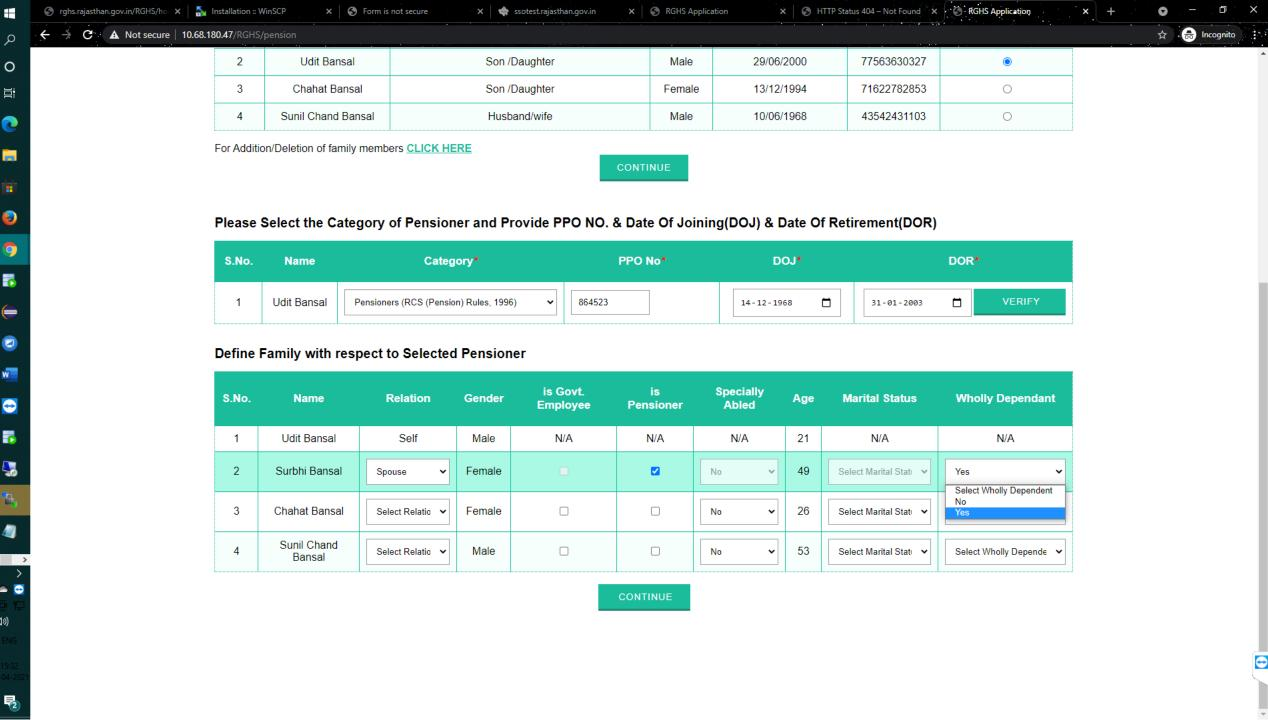
S.No.	Name	Category*	PPO No*	DOJ*	DOR*
1	Udit Bansal	Pensioners (RCS (Pension) Rules, 1996)	864523	14-12-1968	31-01-2003 🗂 VERIFY

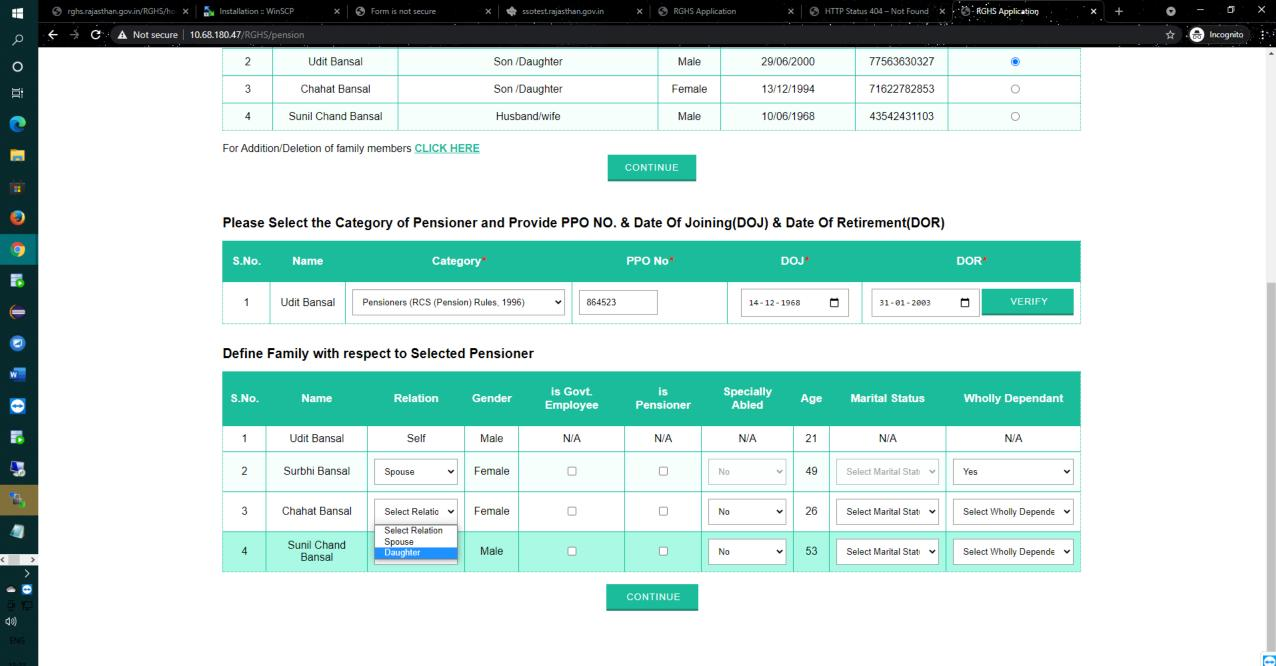


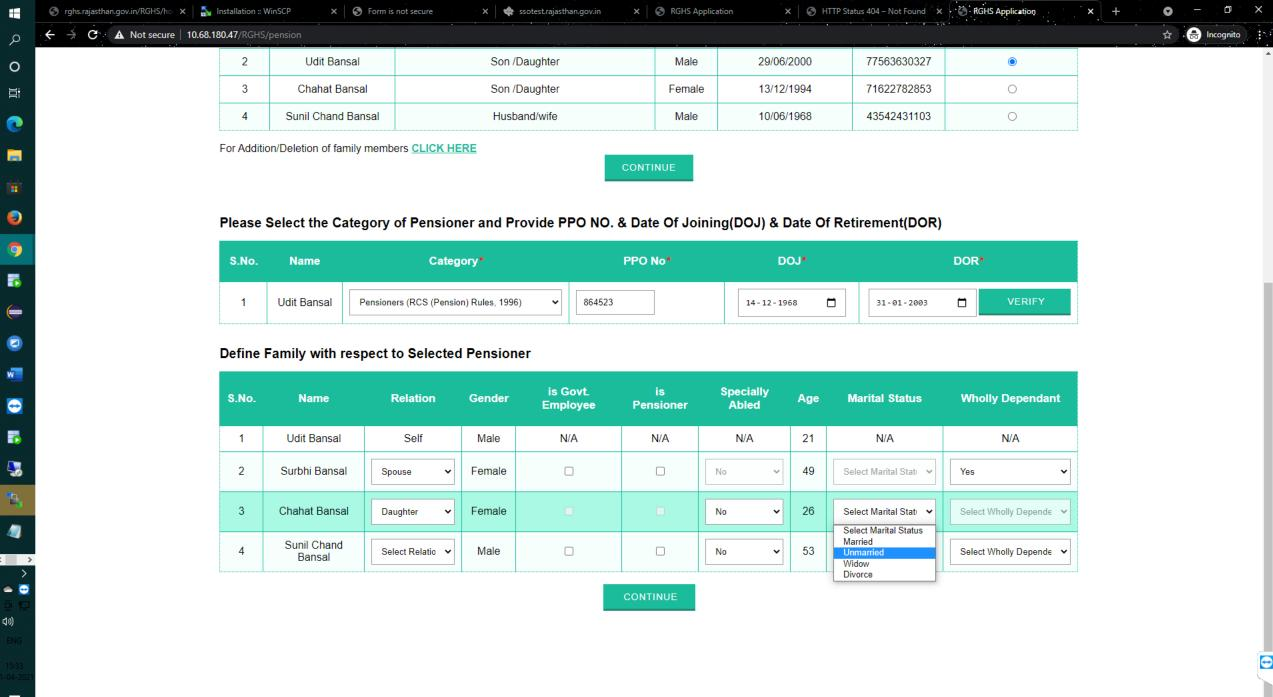


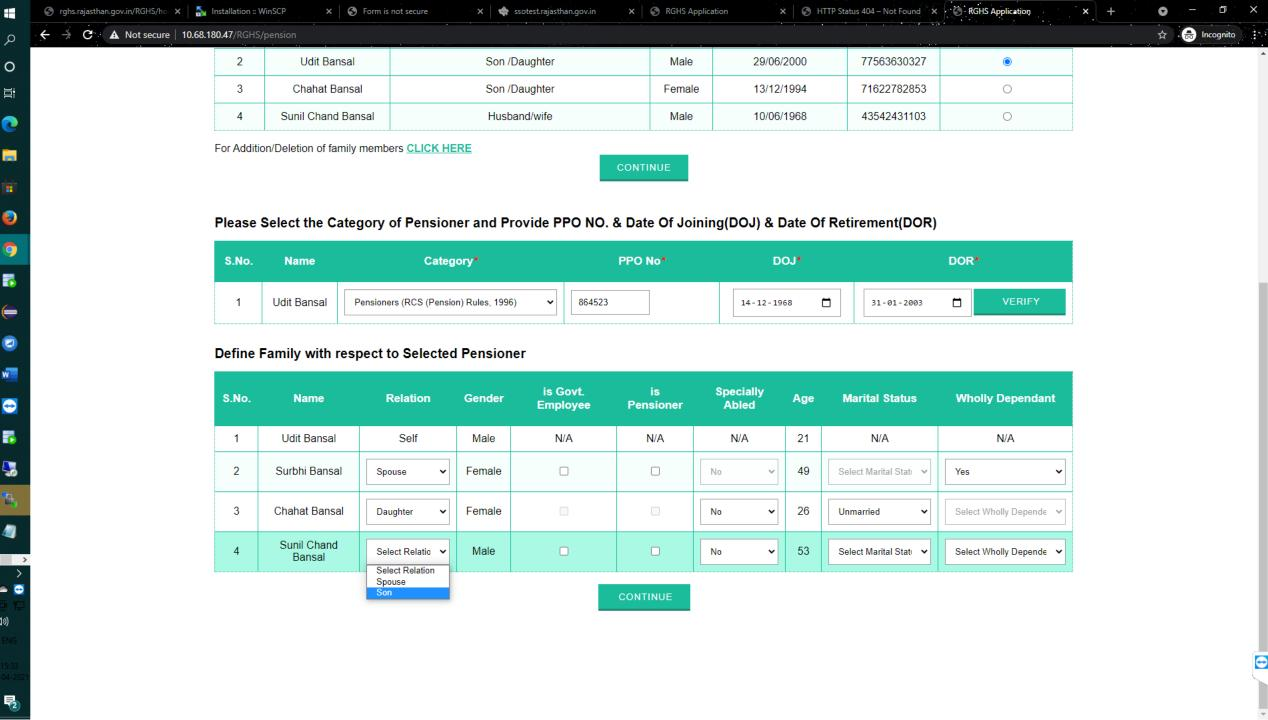


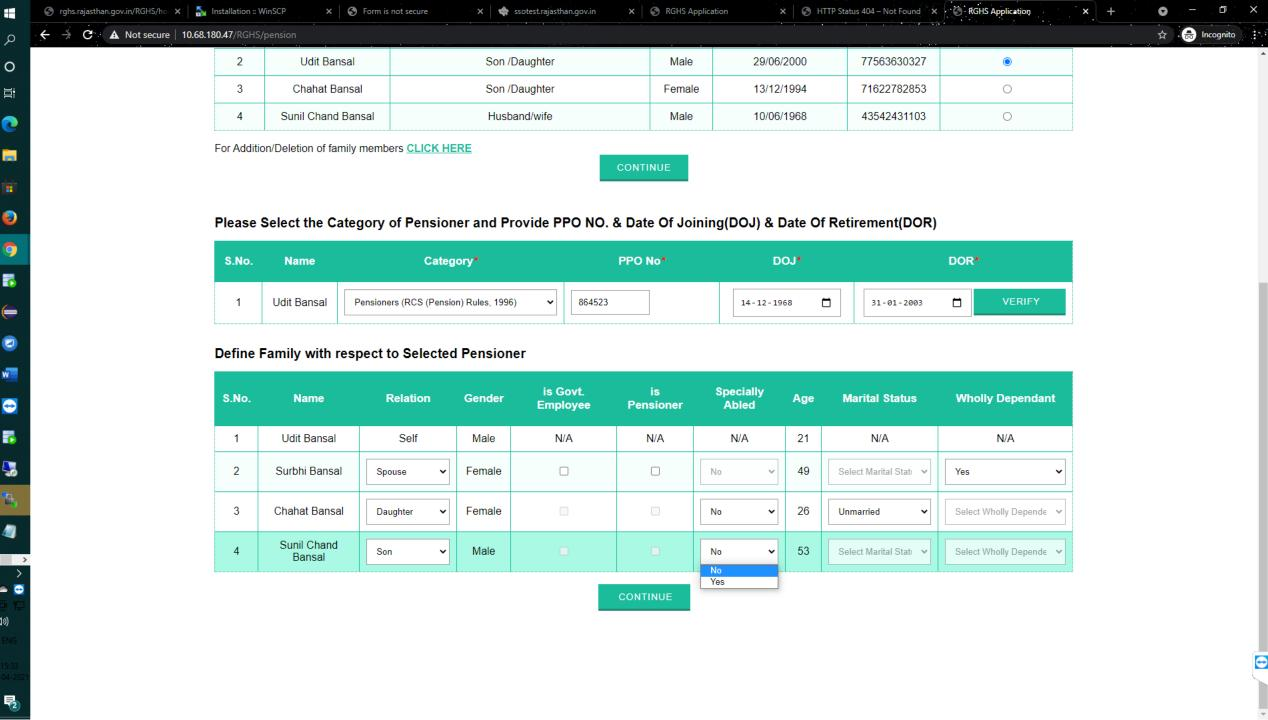












Select Wholly Depende > Select Wholly Depende >

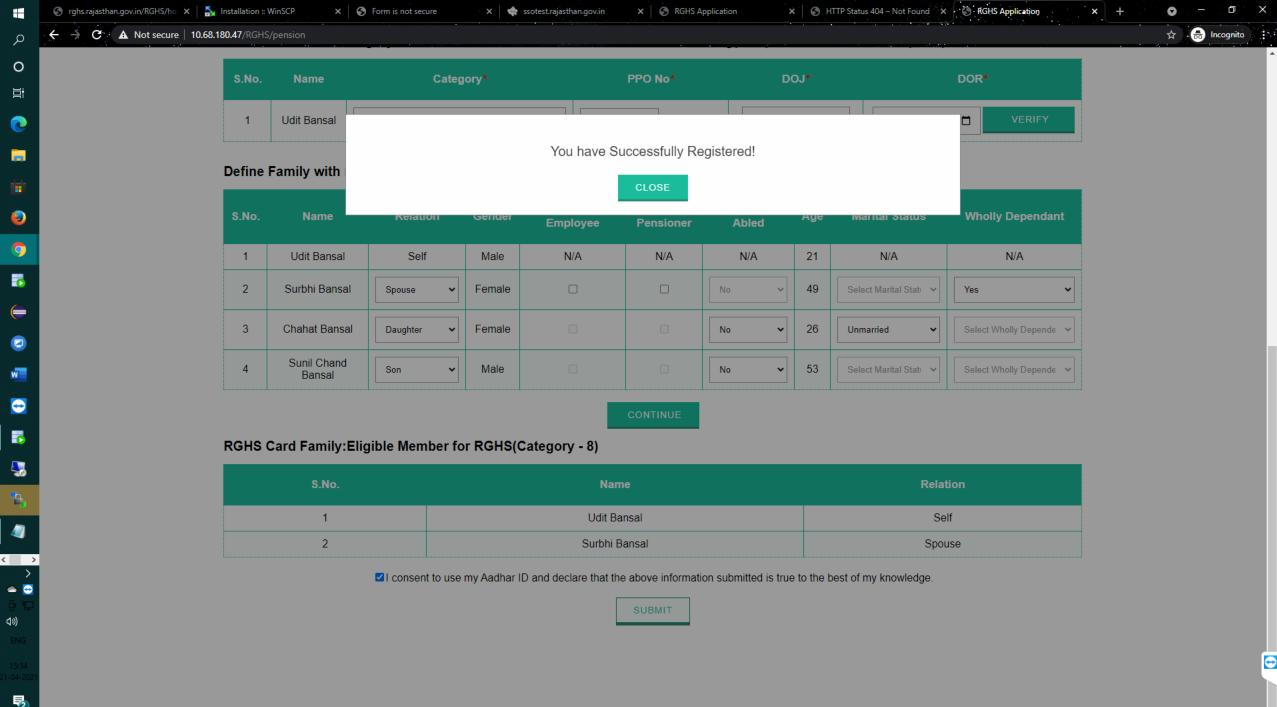
☆ lncognito

CONTINUE

RGHS Card Family: Eligible Member for RGHS (Category - 8)

S.No.	Name	Relation
1	Udit Bansal	Self
2	Surbhi Bansal	Spouse

□I consent to use my Aadhar ID and declare that the above information submitted is true to the best of my knowledge.



Thank You